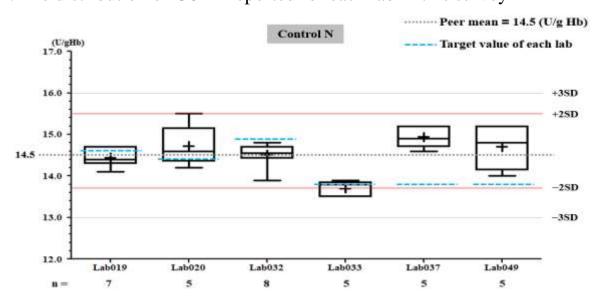
Summary Report of IQC program for G6PD Quantitative Test - Medicon Group - March 2022 -

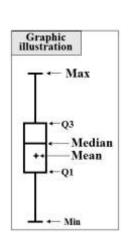
I. The statistic results of all laboratories in this month

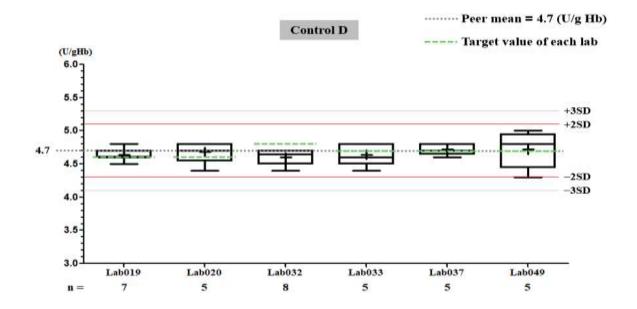
G6PD	Control N (Lot No.:BJ0922N)	Control D (Lot No.: BJ0922D)
Labs	6	6
Received results number (n)	35	35
Median	14.6 (U/g Hb)	4.7 (U/g Hb)
Mean	14.5 (U/g Hb)	4.7 (U/g Hb)
SD	0.5	0.2
CV	3.4%	1.3%
Range of G6PD	$13.5 \sim 15.5 \text{ (U/g Hb)}$	$4.3 \sim 5.0 \; (U/g \; Hb)$
Range of Hb	$2.2 \sim 2.7 \; (g/dL)$	$1.9 \sim 2.4 \; (g/dL)$

^{*}The statistic results are calculated from all labs reported in this month

II. The distribution of G6PD reported for each lab in this survey









^{**} G6PD Method = Medicon reagent kit, 37°C