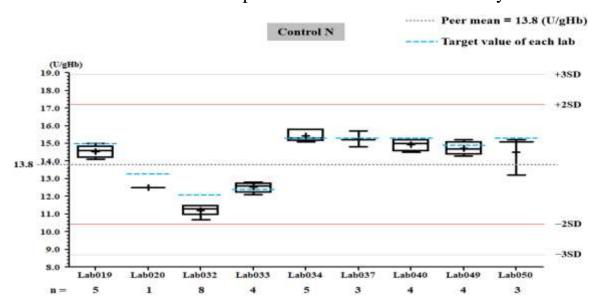
Summary Report of IQC program for G6PD Quantitative Test - Medicon Group - September 2020 -

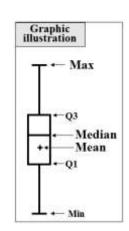
I. The statistic results of all laboratories in this month

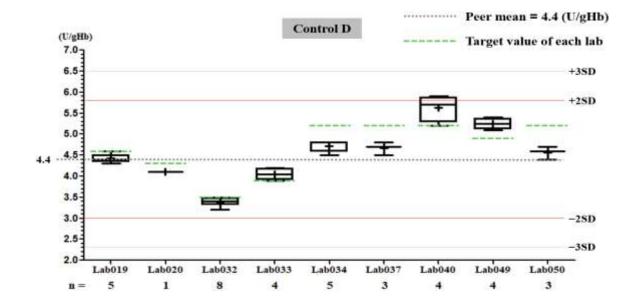
G6PD	Control N (Lot No.:AH1220N)	Control D (Lot No.:AH1220D)
Labs	9	9
Received results number (n)	37	37
Median	14.6 (U/gHb)	4.5 (U/gHb)
Mean	13.8 (U/gHb)	4.4 (U/gHb)
SD	1.7	0.7
CV	10.7%	15.9%
Range of G6PD Range of Hb	10.7 ~ 15.8 (U/gHb) 1.7 ~ 2.3 (g/dL)	$3.2 \sim 5.9 \text{ (U/gHb)}$ $2.0 \sim 2.6 \text{ (g/dL)}$

^{*}The statistic results are calculated from all labs reported in this month

II. The distribution of G6PD reported for each lab in this survey









^{**} G6PD Method = Medicon reagent kit, 37°C