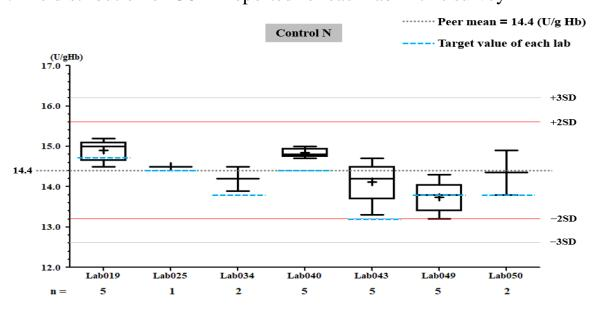
Summary Report of IQC program for G6PD Quantitative Test - Medicon Group - October 2024 -

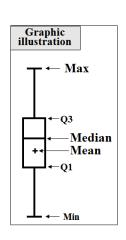
I. The statistic results of all laboratories in this month

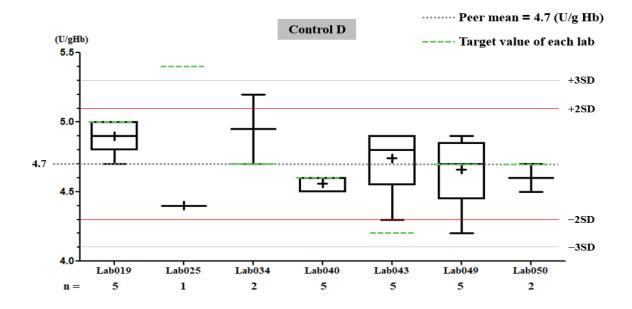
G6PD	Control N (Lot No.:BJ0922N)	Control D (Lot No.: BJ0922D)
Labs	7	7
Received results number (n)	25	25
Median	14.5 (U/g Hb)	4.7 (U/g Hb)
Mean	14.4 (U/g Hb)	4.7 (U/g Hb)
SD	0.6	0.2
CV	4.2%	4.3%
Range of G6PD	$13.2 \sim 15.2 \text{ (U/g Hb)}$	$4.2 \sim 5.2 \; (U/g \; Hb)$
Range of Hb	$2.0 \sim 2.5 \; (g/dL)$	$1.9 \sim 2.4 \; (g/dL)$

^{*}The statistic results are calculated from all labs reported in this month

II. The distribution of G6PD reported for each lab in this survey









^{**} G6PD Method = Medicon reagent kit, 37°C